



# RESOLUTION AND DEPOSITORS'TRUST

AN EMPIRICAL ANALYSIS OF THREE RESOLUTION CASES IN POLAND

MAŁGORZATA IWANICZ-DROZDOWSKA, ŁUKASZ KUROWSKI AND BARTOSZ WITKOWSKI

 ${\tt SGH-Warsaw\ School\ of\ Economics,\ Poland}$ 

#### **IADI Sponsored Paper Series**

IADI Sponsored Papers are written by academics, researchers, and research staff of international organisations on deposit insurance and related topics such as bank resolution, financial stability and financial crisis management.

The Sponsored Paper series aims to provide a forum for external contributors to share their work with deposit insurance/bank resolution practitioners to advance knowledge about a wide range of issues facing deposit insurance systems.

The Papers are funded and published by IADI and are selected on the basis of an annual call for paper proposals by the Association. The views expressed are those of the author(s) and do not necessarily represent the views of IADI.

The editor of the IADI Sponsored Papers Series is Bert Van Roosebeke.

#### About the International Association of Deposit Insurers (IADI)

The International Association of Deposit Insurers is the global standard-setting body for deposit insurance systems. IADI was formed in May 2002 to enhance the effectiveness of deposit insurance systems by promoting guidance and international cooperation.

IADI produces research, guidance and conducts training and technical assistance for the benefit of its membership and those jurisdictions seeking to establish or improve a deposit insurance system. IADI's standards, outlined in its Core Principles for Effective Deposit Insurance Systems, are part of the Financial Stability Board's Key Standards for Sound Financial Systems, and are used in the Financial Sector Assessment Program reviews conducted by the International Monetary Fund and the World Bank.

IADI Participants also share their knowledge and expertise through participation in international conferences and other forums. IADI currently represents 89 deposit insurers. IADI is a non-profit organisation constituted under the Swiss Law and is domiciled at the Bank for International Settlements in Basel, Switzerland.

For more information about IADI, please visit www.iadi.org.

© International Association of Deposit Insurers (2022). All rights reserved. Brief excerpts may be reproduced or translated provided the source is stated.

International Association of Deposit Insurers (IADI), C/O Bank for International Settlements, Centralbahnplatz 2, CH-4002 Basel, Switzerland. Tel: +41 61 280 9933. <a href="http://www.iadi.org">http://www.iadi.org</a>

#### Abstract1

This paper aims to evaluate the role of depositor-specific features in the behaviour of depositors in bank resolution processes. The study is based on a telephone interview conducted with 1,000 Poles, including customers of banks that have undergone resolution in recent years and basic statistics of resolved banks. We empirically verified which factors were significant for the decision on deposit non-withdrawal, which helps to avoid bank runs. Our findings indicate that trust in public institutions and the experience gained with age play a key role in overall depositors' behaviour. However, for resolutions, declared trust is replaced by objective, case-specific trust based on information about the resolution process and its consequences.

<sup>&</sup>lt;sup>1</sup> The authors are grateful to IADI for this support and to Bank Guarantee Fund of Poland (BFG) for providing basic financial data of resolved banks and media coverage of resolution cases. They extend their thanks to Ryan Defina, Bert Van Roosebeke and David Walker from the IADI Secretariat for their helpful comments on the draft version of this paper.

#### 1. Introduction

Poland is one of the few EU member states that has already applied resolution tools under the Bank Restructuring and Resolution Directive (BRRD) framework. Each of the three bank resolution cases conducted in Poland from 2020–2021 has been resolved in a different way. The first resolution procedure started in January 2020 and was targeted at a large independent cooperative bank that had issued subordinated bonds listed on the official bond market in Poland (Catalyst). This bank was one of about 20 cooperative banks that used this source of funding. Since 'the first step is always the hardest', this case attracted much media attention and showed that the public did not understand what was going on and what the rules were in such a process. Two other banks were resolved later: namely in April 2020 (a small cooperative bank operating within an institutional protection scheme) and in January 2021 (a medium-sized commercial bank).

As defined in article 31 (2) of BRRD, the objectives of the resolution were as follows:

- To ensure continuity of critical functions, which are identified based on individual assessment;
- To avoid significant adverse effects on the financial system, i.e., to minimise the risk of contagion,
- To protect public funds, i.e., to minimise the burden on public finance,
- To protect depositors (deposit guarantee scheme) and investors (investor compensation scheme),
- To protect clients' funds and assets.

Per se, all these goals should help maintain trust in the banking sector through protecting depositors, client funds and assets and reducing the risk of contagion in the financial system. Maintaining trust, however, is only possible when society's perception of resolution procedures is good and society is aware of the rules of this protection. On the one hand, BRRD rules can be seen as trust strengthening measures, but depositors' or customers' perceptions can (potentially) be a trust reducing factor. In this study, we seek to evaluate which factors are significant to avoid bank run in the case of resolution scenarios. Our research is based on telephone interviews conducted with Poles, including customers of resolved banks.

The goals defined for the interview included evaluating the following:

- 1. Awareness by the society of deposit guarantee schemes (DGS) and resolution as well as trust in public institutions. According to previous studies (e.g., Cwynar et al. 2019; Kurowski and Górski, 2021), the overall economic knowledge and awareness in Polish society is not satisfactory, although it is increasing. This is the first attempt to diagnose knowledge (i.e., facts and information on the resolution) and awareness of resolution (i.e., understanding general information) combined with other aspects.
- 2. Effectiveness of resolution—associated with the theoretical framework of bank run, resolution is seen as effective when trust is maintained and depositors do not withdraw deposits.
- 3. Impact of society's resolution awareness on the effectiveness of the resolution framework. This goal combines the first two issues; it is assumed that knowledge and understanding of how deposits are protected and how resolution is organised helps to reduce withdrawal of depositors' funds.

All these goals are of high importance for policy makers, since they are focused on the reduction of market turbulences when banks have problems, i.e., the reduction of potential bank runs.

The paper is structured as follows: In the next section, we present a review of the existing literature. In Section 3, three resolution cases in Poland are briefly presented. In Section 4, we explain the interview design and present descriptive statistics. Section 5 discusses the results of the interviews. In section 6, we present the methods of analysis and in section 7, we present the results of our empirical modelling and discussion. Finally, we provide conclusions and policy implications.

#### 2. Literature Review

The literature review focuses on four dimensions. The first concerns the overall effectiveness of the DGS compared to the suspension of deposit convertibility. The second relates to the communication policy and the role of various types of information on the behaviour of depositors. The third dimension analyses the effectiveness of resolution actions in the context of a bank run. The fourth dimension presents the role of depositors' knowledge of the deposit guarantee and resolution in shaping their behaviour. In this section, we also put forward two research hypotheses, supporting them with conclusions from the literature review.

The literature on banking panics was developed, especially in the early 1980s, with an article by Diamond and Dybvig (1983). They focused on a coordination problem that led to the existence of multiple equilibria. The expected Pareto effective equilibrium was that depositors withdrew funds according to their liquidity needs. Another was the bank panic in which depositors decided to withdraw their funds, believing that other customers would behave likewise. Diamond and Dybvig analysed two instruments to prevent bank panic: the suspension of deposit convertibility (a measure historically used to restrain deposit outflow) and the establishment of government guarantees. The suspension of deposit convertibility makes optimal risk sharing difficult to achieve, as some entities may not have access to the funds needed for essential consumption. An effective equilibrium is therefore likely to be achieved in the presence of deposit insurance. In the long term, according to Engineer (1989), the suspension of deposit convertibility may not stop banking panic.

Research on consumer behaviour in the context of bank runs often focuses on experimental games using the preventative instruments mentioned in Diamond and Dybvig (1983) in the construction of game scenarios. In this context, Madies (2006) conducted several experiments on a sample of 210 students. These experiments assumed, *inter alia*, observation of participants' behaviour in the event of the occurrence of two Diamond and Dybvig's instruments: suspension of deposit convertibility and the existence of deposit insurance. Once the bank run has started, depositors have to make a decision, within some timeframe, whether to stay in front of the bank (i.e., continuing bank run) or to leave and stop it. According to observations, suspension of deposit convertibility in such a case is not an effective measure to prevent bank run. The run, according to Madies (2006), can only be contained if deposit insurance provides complete coverage.

Furthermore, Schotter and Yorulmazer (2009) highlighted the role of crisis' information and its development in the decisions of the experiment's participants. The authors analysed

information on the number of people who withdrew funds and what pay-off depositors received. They demonstrated that with the increase in the scope of information about crisis development, the participants' tendency to withdraw funds from the bank also decreased. They also showed that the existence of deposit insurance reduces the severity of bank panic. Generally, two types of information are considered by the literature in the context of a bank run: (a) knowledge about the behaviour of other depositors and (b) the financial standing of a bank. Calomiris and Mason (2003) also highlighted that a bank run is largely caused by depositors' beliefs about their bank's financial stability rather than the actions taken by other depositors. However, Chakravarty et al. (2014) found that in times of economic instability, depositors' decisions were sensitive to the behaviour of other bank customers.

Some specific types of information are considered by Brown et al. (2016). They noted that when clients are aware of financial linkages among banks, withdrawals are more contagious. Schotter and Yorulmazer (2009) pointed to an information campaign about the crisis. This is an important factor in times of financial shock, when depositors are particularly sensitive to information reaching them. Hasan et al. (2013) found that in Central European countries, the scale of deposit withdrawals increases with the intensity of negative news in the media. The relationship between information in the media and the behaviour of depositors was also noted by Pyle et al. (2012). They examined the impact of the degree of media freedom in Russia on the run scale. According to their results, depositors who are exposed to information from independent media are more willing to withdraw funds in the aftermath of a financial shock. Access to reliable news provided by independent media made depositors more vigilant about the bank's financial standing. However, the influence of media freedom on the bank run in Russia was later undermined, for example, by Benov and Semenova (2021). Literature on negative information in the media about the bank's situation focuses not only on the intensity of bank run but also emphasises the importance of the information campaign for the movement of bank stock prices (Wisniewski and Lambe, 2013). Public institutions play an important role in informing the public in times of crisis. In the example of Northern Rock, Albu and Wehmeier (2014) showed that in order to avoid banking panics, transparent communication is crucial. Shakina and Angerer (2018) focused on two types of information: public information about economic conditions and private information about banks' fundamentals. Based on their experiment, they found that not only macroeconomic conditions but also the possibility of communication between participants have a large impact on deposit withdrawals, leading to fewer runs. However, the mood of communication is sensitive to economic situations.

In our study, we focused on the role of communication between resolution authorities (or a bank) and depositors. The communications that we analysed concerned the safety of depositors' savings. Against this background, we formulated the following research hypothesis (H1):

The clarity of the information provided by the bank or the Bank Guarantee Fund about the safety of depositors' funds after the resolution decision plays a significant role in the latter's decision on deposit withdrawal.

Campioni et al. (2017) tested the importance of information on depositors' financial literacy in the context of a bank run. According to their study, the factor determining the scale of bank runs was disclosure to the research group of information about financial literacy at the group level. They found that when no information on financial literacy was provided, the scale of runs increased together with bank size. In turn, when information on financial literacy was revealed,

the likelihood of runs in large banks decreased and increased in small banks. That study suggested that the level of financial literacy itself did not affect the scale of the bank run, but an important feature is that the information provided to the depositor about the average level of financial literacy of the whole group may suggest some behaviour of the entire community.

The behaviour of depositors after the decision on the resolution of their bank is a key factor affecting the success of the resolution process. In this respect, our study contributes to the literature examining the effectiveness of resolution actions. Resolution regimes and depositors' behaviours are the subject of a study by Walther and White (2020). They showed that regulators' wide discretion can lead to inefficient bail-in policies. Under such conditions, any bad news regarding a bank's exposure may create a bank run. An example is the financial crisis in Cyprus in 2013, when regulators decided to temporarily close a bank to avoid a run while finalising the bail-in process. The optimal resolution regime in such a case includes a higher level of discretion in the environment of favourable public news. However, regulators are required to be more cautious in the event of bad news. The Cypriot case faced an unfavourable environment from several directions, including high exposures to Greece, accumulation of NPL, acute political news leading to pressure on the central bank, denied financing from Russia and difficulties with access to international financial markets (Philippon and Salor, 2017). The Italian banks' decision to apply BRRD in 2015 also caused a flight of depositors (Boccuzzi and De Lisa, 2017). Furthermore, the literature indicates that the announcement of bail-out and government no-bail-out policies may increase the risk of a bank run (Wang, 2013; Keister, 2016). The aforementioned actions by Cypriot and Italian resolution authorities show that resolution is most effective if the crisis is not systemic in nature. When current banking sector conditions threaten financial stability, the decision to initiate resolution may result in large deposit outflows (both insured and non-insured). Cyprus Popular Bank during a nine month period (from June 2012) recorded a 40% run-off rate amounting to 10 billion EUR of deposit outflows (Amamou et al., 2020). Consequently, market confidence weakened and the entire financial system was threatened.

Our research pays special attention to the role of financial education (in particular, knowledge about the DGS and resolution) in shaping depositor behaviour in the event of a resolution announcement. In this area, Kim (2016) indicated, based on a sample of US citizens, that the financial literacy of respondents who lived close to bank branches reduced deposit outflows (following FDIC enforcement actions). The stability of the deposit holding by financially literate customers was not only evident during the bank's difficulties, but was also noticeable in normal times (Jin et al. 2021). The aforementioned research focuses mainly on the financial literacy of consumers—that is, the broadly understood ability to manage personal finances. However, in bank runs, it is important to check consumers' knowledge not only about personal finance management but also about the existence and principles of deposit insurance and the resolution process, especially. There is limited literature on the impact of knowledge about deposit insurance on consumer behaviour. One of the studies was conducted by Bijlsma and Van Der Wiel (2015). Using survey data from the Netherlands, they noted that customers with a higher level of knowledge about deposit guarantees hold higher amounts of deposits. They indicated that knowledge about deposit insurance is particularly low for customers of small banks.

Against this background, we suggest the following research hypothesis (H2):

Depositors' knowledge about deposit guarantee schemes and resolution, as well as trust in public institutions, play a significant role in their decision not to withdraw deposits in the case of a bank resolution.

Our study has several distinctive features that differentiate it from other experimental research on bank runs. First, our research focuses on the behaviour of customers after the decision on their bank resolution. Second and most importantly, the research sample is not based on an experiment but on the responses of customers whose bank actually underwent resolution. The concept of the resolution process in its current form in the EU was conceived after the global financial crisis. In 2014, BRRD established a detailed framework for the recovery and resolution of credit institutions and investment firms. From this perspective, our study evaluates customer behaviour in a relatively newly established process, which is key to managing a bank in difficult financial conditions.

#### 3. Resolution Cases in Poland

Following EU regulations, BRRD was implemented in Poland in October 2016. As a resolution authority, the Bank Guarantee Fund (Bankowy Fundusz Gwarancyjny or BFG) was appointed. Since its inception in 1995, BFG has acted as a deposit guarantee scheme. In 2020–2021, three resolution cases took place in Poland under the BRRD regime. All these banks faced financial troubles, i.e., huge losses and low capital ratios. These three cases include the resolution of two cooperative banks (one large, operating independently outside institutional protection schemes —Podkarpacki Bank Spółdzielczy in Sanok or PBS; one smaller—Bank Spółdzielczy w Przemkowie or BS Przemków) and one middle-size commercial bank (Idea Bank SA or Idea Bank with a balance sheet total of 14 billion PLN).

The resolution tools, defined in article 37 (3) of the BRRD, may be used separately (except for asset separation) or in combination. These are: (a) sale of business, (b) bridge bank, (c) asset separation and (d) bail-in. The write-down and/or conversion of capital instruments should take place before or together with resolution tools.

The first resolution, the case of PBS, took place in January 2020 (as at 2019 year-end: 2.8 billion PLN of total assets and 2.7 billion PLN of deposits). This large independent cooperative bank operated mostly in South Eastern Poland; however, its credit activities were spread country-wide due to cooperation with financial companies. Bank problems began in 2017 when the bank reported a loss (7 million PLN). In the following year, the bank's situation deteriorated further (35 million PLN of losses and a significant drop in capital ratios, below regulatory requirements). PBS's financial statements were published periodically since the bank was listed on the Catalyst market, which is the regulated bond market in Poland. The bank's capital position was weak and it was doomed to fail as no other recovery measures could be applied. Therefore, it was in the public interest to resolve the bank. On 15 January 2020, the BFG decided on PBS's resolution and took control of PBS two days later. Except for write-down and conversion, the resolution tool applied was a bridge bank since no investor was interested in purchasing the business. The bank resumed operations on 21 January 2020 as NowyBank BFG (NewBank BFG). On 27 October 2021, Nowy Bank BFG was sold to other entities operating in the cooperative sector (Wielkopolski Bank Spółdzielczy or neoBANK). Since it was the first

case of a resolution in Poland, it also attracted much attention in the media for the following reasons: First, deposits of local government units are not—according to the law—covered by deposit guarantee schemes and these deposits had been written down to cover losses. Second, subordinated bonds listed on Catalyst were also written down. The media and related parties focused their commentaries on these two facts, showing signs of surprise. This underlines the low level of awareness regarding resolution—its goals and mechanism, even though BRRD was implemented in Poland in October 2016.

The second resolution case was BS Przemków, a small cooperative bank (0.19 billion PLN of deposits and due to huge losses had only 0.01 billion PLN of total assets as of 30 April 2020). After the revision of its 2018 financial statements, the bank reported a loss of 54 million PLN, which was considerable compared to its size. Compared with the first resolution case, this bank operated within the association agreement with the Spółdzielcza Grupa Bankowa (SGB Group) and the institutional protection scheme (IPS) of this group, which was introduced under the CRD IV/CRR package. Although it provided services to local government units, it did not issue bonds. This bank was resolved with the sale of business as the main tool in May 2020. BS Przemków became a branch of the associated SGB Bank. In this specific case, local government units did not suffer a loss of deposits, since the financial resources of the IPS were used to cover losses. Media interest was low and focused on the local press.

The last and largest resolution case took place at the turn of 2020/2021 (13.4 billion PLN of deposits and 14.4 billion total assets as of 31 December 2020). Idea Bank was a joint stock company listed on the Warsaw Stock Exchange and the issuer of subordinated bonds listed on Catalyst. In the audited financial report of the year ending 2018 (published in April 2019), a huge loss was disclosed (-1.8 billion PLN vs. 0.28 billion PLN profit of 2017), which practically depleted the bank's capital. Capital ratios were also much below regulatory standards. Although Idea Bank was in financial trouble (as widely commented on in the media), it did not experience liquidity problems. This phenomenon is explained by the very high interest rates offered on deposits. Depositors usually placed their money in Idea Bank up to the guarantee level to avoid losses in the event of a bank's bankruptcy (or resolution). This approach to liquidity management is detrimental to market discipline. One can claim that only well-informed depositors took this risk and played this game (which is a moral hazard). Subsequent recovery measures and a recovery plan did nothing to improve Idea Bank's financial position since it was extremely undercapitalised (according to BFG based on PWC Advisory estimations: -0.48 billion PLN). The major shareholder was not in a position to increase bank capital to a reasonable level. Therefore, after several failed self-restructuring attempts, on 30 December 2020, the Polish resolution authority decided to start restructuring the bank. On 3 January 2021, Idea Bank was taken over (sell-off business tool) by the second largest bank in Poland, Pekao SA, after write-downs and conversions (shares and subordinated debt). The media coverage of this resolution case was excessive due to the size of the bank and the history of its major shareholders. However, in many interviews with professionals, it was underlined that 'everybody' had been waiting for a decision on the resolution of Idea Bank to avoid further market distortions.

In addition to the questions asked during the interviews, in cooperation with the Polish resolution authority (BFG), we analysed media information that appeared within a week after the resolution decision. The BFG divided the information into three categories: positive, neutral

and negative news appearing on TV, radio, the internet and newspapers. During the analysis, we took into account the potential number of people who had contact with the news from a given source. For the newspaper, we considered the circulation, for radio—listeners, for TV—the audience, unique users for websites, blogs and forums, followers for Facebook, Twitter, Wykop and Instagram and subscribers for YouTube. Then, we created the 'share of bad news' variable, which is the share of the number of potential recipients of negative news in relation to the potential recipients of all news related to resolution. We present the basic statistics on the mood of media campaigns related to resolution in Table 1.

Table 1. Media resolution-related news.

Bank News		Numb	aber of news found		Average number of recipients of a single source			Negative news
	range	Positive	Neutral	Negative	Positive	Neutral	Negative	share
Idea Bank	Country- wide	139	563	62	8667181	4820273	1422312	2.20%
PBS Sanok	Sanok district	44	86	41	42258	44023	72825	34.59%
BS Przemków	Przemków commune	1	16	6	866	7714	7707	27.12%

Note: 'Negative news share'—is the share of the potential recipients of negative news in relation to the potential recipients of all news related to resolution.

Note: Own work based on information obtained from the Bank Guarantee Fund.

The high share of bad news may be attributed to the 'pioneering' role of media coverage during the initial phase of the resolution process in PBS. In the Przemków's case, the media coverage was low and local. This bank did not have good press coverage. Later on, when Idea Bank was resolved, bad news showed again that subordinated debt holders suffered; however, the intensity of the decline was much lower.

#### 4. Interview Design and Sample Characteristics

To evaluate the effectiveness of three resolution cases, we conducted computer-assisted telephone interviews (CATI) in September 2021 with 1,000 Polish citizens through random digital dialling. Due to the need to reach customers of resolved banks, the interviews involved 100 residents of the Przemków commune, 400 residents of the Sanok district and 500 residents of large cities of over 100,000 residents. For the research sample, 500 residents of large cities were selected to reach potential customers of Idea Bank, which operated throughout the country. Among the respondents were 301 clients of resolved banks (78 clients of a cooperative bank in Przemków; 158 clients of PBS in Sanok; 65 clients of Idea Bank). Table 2 presents the basic statistics of the research sample.

**Table 2. Sample Characteristics** 

	T-4-11	Clients of ba	nks under resolution	n (n=301)
Characteristic	Total sample size	Idea bank	BS Przemków	PBS Sanok
	(n=1,000)	(n=65)	(n=78)	(n=158)
<b>W</b> 7	566 (56.6%)	25 (38.5%)	37 (47.4%)	90 (57.0%)
Women	1.57	6.03	5.65	3.94
Men	434 (43.4%)	40 (61.5%)	41 (52.6%)	68 (43.0%)
Men	1.57	6.03	5.65	3.94
Age 18-25	148 (14.8%)	6 (9.2%)	8 (10.3%)	10 (6.3%)
Age 16-23	1.12	3.59	3.44	1.94
Age 26-35	216 (21.6%)	13 (20.0%)	15 (19.2%)	32 (20.3%)
Age 20-33	1.30	4.96	4.46	3.20
A and 26, 45	226 (22.6%)	25 (38.5%)	13 (16.7%)	43 (27.2%)
Age 36-45	1.32	6.03	4.22	3.54
Age 46-55	188 (18.8%)	11 (16.9%)	16 (20.5%)	28 (17.7%)
Age 40-33	1.24	4.65	4.57	3.04
A == 56 65	123 (12.3%)	6 (9.2%)	13 (16.7%)	16 (10.1%)
Age 56-65	1.04	3.59	4.22	2.40
A are more than 65	98 (9.8%)	4 (6.2%)	13 (16.7%)	29 (18.4%)
Age more than 65	0.94	2.98	4.22	3.08
Degree elementary	21 (2.1%)	1 (1.5%)	0 (0%)	5 (3.2%)
Degree elementary	0.45	1.53	0.00	1.39
Dagmag mus faggional	116 (11.6%)	1 (1.5%)	17 (21.8%)	26 (16.5%)
Degree professional	1.01	1.53	4.67	2,95
Secondary school	401 (40.1%)	21 (32.3%)	29 (37.2%)	71 (44.9%)
Secondary school	1.55	5.80	5.47	3.96
Degree higher non-	337 (33.7%)	13 (20.0%)	13 (16.7%)	16 (10.1%)
economic	1.49	4.96	4.22	2.40
Degree higher	125 (12.5%)	29 (44.6%)	19 (24.4%)	40 (25.3%)
economic	1.05	6.17	4.86	3.46

Note: Based on the interviews, the share of each characteristic in the sample is shown in brackets. Standard errors are given in the second row (in percentage points). The total number of clients for each bank was approximately 10,000 for BS Przemków, 196,000 for PBS Sanok and exceeded both these figures for Idea Bank.

The interviews were divided into three parts:

- 1. Questions for all respondents (for the entire research sample, n = 1,000),
- 2. Questions for clients of banks that were resolved (n = 301),
- 3. Questions for respondents who were not clients of resolved banks (n = 699).

The questions for all respondents (see Appendix 1) concerned demographic characteristics (gender, age and educational status), questions that verified the level of knowledge of a given respondent about the deposit guarantee scheme (three questions from 1.4–1.6 in Appendix 1), questions on resolution (three questions from 1.7–1.9 in Appendix 1) and questions that verified confidence in the public institutions (including financial safety net institutions) and the number of bank branches that operated close to the respondents' places of residence.

Questions for clients of resolved banks (see Appendix 2) were related to the amount of funds the respondent held at the bank and the amount of funds the customer withdrew after the decision on bank resolution was made. In this part, the respondents were asked to assess the clarity of the information provided by the bank or the Bank Guarantee Fund about the safety of their funds after the resolution decision. Customers of resolved banks answered questions from Appendix 1 and Appendix 2.

Questions for respondents who were not customers of resolved banks (see Appendix 3) focused on the amount of funds the respondent currently holds at the bank and the amount of funds the customer would potentially withdraw after a resolution decision on their bank. Clients of banks that were not subjected to resolution answered questions from Appendix 1 and Appendix 3.

#### 5. Analysis of the Interview Results

The interview questions on the knowledge of Polish society about DGS and bank resolution are provided in Annex 1 (questions from 1.4–1.6 for DGS and 1.7–1.9 for bank resolution). The knowledge of Polish society about DGS and bank resolution is very low. Only 23% of the respondents provided correct answers to the basic question on the amount of deposit guarantees in Poland. Only two people (out of 1,000 respondents) answered all five questions on DGS and resolution correctly. In the knowledge test, we included the following question: 'Before participating in this interview have you ever heard of bank resolution?' From the answers, over 65% of respondents had never heard of a bank resolution procedure before (see Chart 1 and results for question 1.7). From the financial system stability perspective, the lack of awareness in society on the scope of guarantee raises serious concerns. Less than 50% of respondents are aware that savings in shadow bank institutions are not covered by the guarantee system.

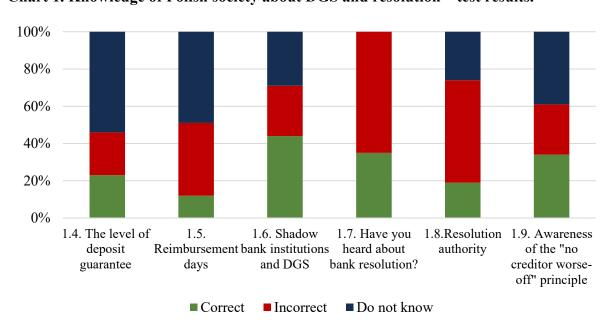


Chart 1. Knowledge of Polish society about DGS and resolution—test results.

Note: Based on interviews. The full contents of the questions are provided in Annex 1. For question 1.7, i.e., 'Before participating in this interview have you ever heard of bank resolution?' There were two possible answers—yes and no.

The most numerous group of respondents, who were clients of resolved banks, were people who decided to withdraw all their funds from the bank. However, such decisions differ depending on the analysed bank. In Idea Bank S.A. and PBS in Sanok, almost half of the respondents withdrew all their funds. In the cooperative bank in Przemków, the largest group were people who did not withdraw any funds (see Chart 2). However, a greater scale of withdrawal of funds was declared by respondents who had not yet experienced a resolution of their bank. In this group, 74% of respondents declared that they would withdraw all of their funds in the event of their bank's resolution (see Chart 3).

Chart 2. Deposit withdrawals by respondents who are clients of banks that have undergone resolution (n = 301).

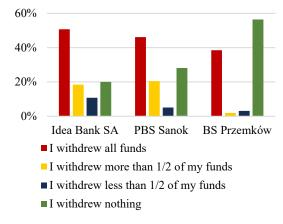
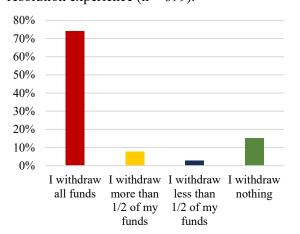


Chart 3. Possible deposit withdrawals by respondents who are clients of banks with no resolution experience (n = 699).



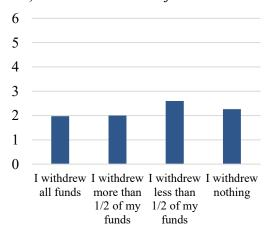
Note: Based on interviews.

Note: Based on interviews.

The overview of interview results provides some insights on the reasons for the variation in the scale of deposit withdrawals between different banks. The percentage of correct answers to the DGS and resolution questions does not seem to influence the decision to withdraw deposits. Respondents who withdrew all funds from their bank had a similar level of knowledge about DGS and resolution as respondents who decided not to withdraw any funds (see Chart 4). Therefore, in the next section of the paper, we shall check the role of knowledge. For this purpose, in the econometric models described in the research design section, we considered the interactions of the respondent's knowledge with other explanatory variables.

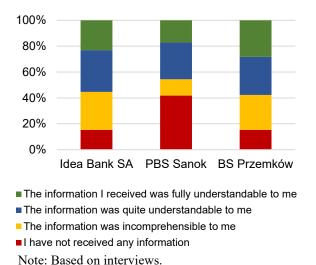
A variable that may affect the heterogeneity of withdrawals between different banks is the clarity of information provided by the resolution authority on the safety of depositors' savings after the resolution decision. The depositors of the cooperative bank in Przemków were less willing to withdraw their funds compared to the depositors of PBS (see Chart 2). At the same time, the clients of PBS indicated that they did not receive any information from the resolution authority about the safety of their funds. It should be noted that the demographic characteristics of both banks' customers (i.e., gender, age, education level) appear comparable (see Table 1). Even respondent's higher economic education compared to other education levels is irrelevant in terms of knowledge and understanding of the information provided by the resolution authority.

Chart 4. Average number of correct answers (out of six possible) to questions about DGS and resolution by each respondent (vertical axis) and the decision to withdraw funds (horizontal axis)—clients of banks subject to resolution



Note: Based on interviews.

Chart 5. Clarity of information received by clients who experienced bank resolutions.



The overview of interview results provides some answers to our hypotheses. In Section 7, we

presented the econometric analysis of interview results using binary probit models.

### 6. Methods of analysis

Based on interview data and basic financial information obtained from the Bank Guarantee Fund, we estimated regressions to evaluate the role of various factors in the decision of money non-withdrawal. The list of variables and their definitions are given in Table 3.

Table 3. Definitions of variables used in the regressions.

Notation	Definition	Expected sign (for no withdrawal)
deposit non- withdrawal	dummy variable; for no withdrawal = 1; 0 otherwise (following our hypothesis H2 in which higher knowledge may be associated with lower run intensity)	dependent variable
deposit non- withdrawal ordered	ordered variable; (1) withdrawal, (2) partial withdrawal; (3) no withdrawal	dependent variable
gender	sex (female=0, male=1)	+/-
age46+1	age 46 or more = 1; 0 otherwise	+
edu_primary	Degree primary	-
edu_profes	Degree professional	-
edu_secondary	Secondary school	-
edu_high_econ	Degree higher economic	+
edu_high	Degree higher non-economic	+
deposit5000+1	amount of deposits higher than 5000 PLN = 1; 0 otherwise	+
banks number	number of bank branches	-
understanding	self-evaluation of understanding of information on deposits safety in the case of resolution [from 1 [no information] to 4 [all information clear]]	+
Trust <sup>1</sup>	dummy variable; trust in public institutions = 1 (if self- evaluation was 2 or higher); 0 otherwise	+
knowledge DGS	knowledge on deposit guarantee scheme (% of correct answers)	+
knowledge resolution	knowledge on resolution (% of correct answers)	+

Note: <sup>1</sup>The information contained in the questionnaire allows for more profound classification of the variable, however a dummy has been introduced because the thresholds provided in the table were the only significant ones – see comments below.

The selection of variables was based on a literature review. Following Diamond and Dybvig's (1983) approach, we defined the dependent variables regarding deposit non-withdrawal. With regressors, we controlled for socio-demographic features that characterise respondents (gender, age and education level). Since the behaviour of the depositor may be related to the amount of the deposit held in a bank (e.g., Bijlsma and Van Der Wiel, 2015), we introduced the variable 'deposit5000+' because the overall level of deposits is much lower than the deposit guarantees in Poland. Initially, we used four intervals to differentiate depositors (i.e., up to 5,000 PLN, from 5,000 to 50,000 PLN, from 50,000 PLN to 450,000 PLN and above 450,000 PLN, which is approximately the equivalent of 100,000 EUR); however, the differences were visible only between depositors having up to 5,000 PLN and above. This means that respondents who had deposits of at least 5,000 PLN reacted in a rather homogenous way. In the 'age' variable, similar observations were made, i.e., there were differences between respondents who were below 46 years old and those who were 46 years and above.

Depositor behaviour may also be influenced by the proximity of branches of other banks e.g., Kim (2016). Therefore, we introduced a 'banks number' variable. Although many customers

switched to digital distribution channels outside the big cities, accessibility of the bank branches still seems to be an important decision-making factor.

The 'trust' and 'understanding' variables present respondents' answers on their trust in public institutions and understanding of information given in the case of bank resolution process, respectively. Both are expected to reduce the tendency to withdraw deposits.

In studies on various aspects of financial literacy, test questions, e.g., Lusardi and Mitchell (2011) were used to assess the knowledge of the respondents. In this study, two sets of questions were used. The first was to evaluate respondent's knowledge of deposit protection (deposit guarantee schemes); the second was to evaluate their knowledge of resolution mechanisms.

Two classes of models were used in the study: binary probit regression and ordered probit regression. The dependent variable in the former was a dummy with the value of 1 in the event that no withdrawal took place (for those who experienced resolution) or no withdrawal was declared (in the remaining cases). Since the respondents were also asked about the withdrawn amount as a fraction of their total savings, as a robustness check, we estimated a set of ordered probit regressions with the dependent variable standing for full withdrawal (1), partial withdrawal (2) or no withdrawal (3). Clearly, positive coefficients stand for the positive influence of the given regressor on the probability of keeping the savings in the bank account.

Given the binary nature of the dependent variable, one of the limited dependent variable (LDV) class models for the dummy variables should be applied, with logistic regression and probit regression being the two most popular choices. Let  $y_i = 1$  represent the situation in which the i-th customer of a bank (with i=1,...,n) decides to keep all of their savings in the bank account and  $y_i = 0$  otherwise. Further, let

$$y_i = \begin{cases} 1 & \text{if } y_i^* \ge 0 \\ 0 & \text{if } y_i^* < 0 \end{cases}$$

where  $y_i^*$  is the latent variable representing the propensity of an *i*-th customer to keep his savings in the bank. The  $y_i^*$  is further assumed to be the linear function of the regressors  $x_i$  which describe the considered customer's characteristics, the set of corresponding parameters  $\beta$  and the error term for the *i*-th customer denoted as  $\varepsilon_i$ :

$$y_i^* = x_i'\beta + \varepsilon_i.$$

It is straightforward to derive the probability of keeping the entire savings in the bank account,

$$P(y_i = 1) = P(y_i^* \ge 0) = 1 - F_{\varepsilon}(-x_i'\beta),$$

where  $F_{\varepsilon}$  is the cumulative distribution function (CDF) of the error term. Assuming the symmetry of the distribution of the error term around zero, this can be simplified to:

$$P(y_i = 1) = 1 - F_{\varepsilon}(-x_i'\beta) = F_{\varepsilon}(x_i'\beta).$$

It is typical to assume that the error terms for the particular customers are independently and identically distributed (IID), however, numerous possibilities exist regarding the assumptions regarding the particular distribution. The two most popular choices are to assume that the errors are distributed logistically, which yields the logit model or to assume they have standard normal distribution, which yields a probit model. The difference between the two is negligible and in

the considered application, both work equally well and provide practically identical results. This is because of the minute differences between the two distributions, which might also be viewed as different linking functions. For this study, we adopted the probit model; thus, the probability, P, is as follows:

$$P(y_i = 1) = F_{\varepsilon}(x_i'\beta) = \Phi(x_i'\beta),$$

where  $\Phi$  stands for the CDF of the standard normal distribution. The latter also means that the effect of a marginal increase of a certain regressor  $x_{k,i}$  on the  $P(y_i = 1)$  requires computing

$$\frac{\partial P(y_i=1)}{\partial x_{k,i}} = \varphi(x_i'\beta) \cdot \beta_k,$$

where  $\varphi$  is the probability density function (PDF) of the standard normal distribution and  $\beta_k$  is the parameter standing for  $x_{k,i}$  in the model equation. Clearly, the value of the marginal probability change in response to a marginal change of a regressor depends on the values of all the regressors in  $x_i$  and its unique value cannot be provided. However, it is easy to observe that the sign of the probability change is the same as the sign of the  $\beta_k$ . Thus, having estimated the  $\beta_k$  (with the use of the maximum likelihood estimator), we can provide the qualitative interpretation of the direction of influence of the  $x_{k,i}$  on  $P(y_i = 1)$  based on the sign of the  $\beta_k$ , conditional upon the statistical significance of the  $x_{k,i}$ .

The set of considered independent variables included gender, whose coding with a single dummy was natural and a couple of quantitative factors, whose values were used directly to code the appropriate variables (percent of correct/positive answers regarding the knowledge on DGS/resolution process).

An ordinal variable that described understanding of information on the safety of deposits and the variable on the number of bank branches have been included directly. This could not be done with education given that this factor is more nominal in character than it is ordinal, particularly because the distinction between tertiary and tertiary economic education is included. Consequently, a set of dummy variables for education was included, omitting primary education as a reference category. A similar approach was adopted with the age of the respondents, the amount that they kept in their bank accounts and their trust in financial institutions: each was measured on a scale (details are in the Appendix 1). However, in the estimated models, and for each of these three factors, there was a threshold that split the sample into two groups beyond which no further difference between the two groups could be observed. The behaviour of customers in terms of their age differed between those aged below 46 and those aged 46 years and above. Similarly, customers with savings that did not exceed 5,000 PLN behaved differently from those whose savings exceeded 5,000 PLN. Finally, the customers with low and very low trust index values (the bottom two answers) differed from the rest of the group. Consequently, for each of these factors, a dummy variable was created to replace the initial ordinal variable.

There were suspicions regarding the potential common influence of certain regressors rather than their independent influence. It seemed rational that the influence of regressors, such as knowledge of the DGS, on the decisions regarding withdrawal might be different between the group of customers with lower savings and those with higher savings. To account for such potentially different influences, we included a set of interaction terms in the model. The interaction of the high savings dummy and the knowledge of DGS and resolution mechanism

were involved in the models for both customers who experienced resolution and those who did not. Further interactions were also included in the models estimated in the sample of customers who experienced resolution: those included the interaction of the knowledge of DGS and knowledge on resolution and the self-evaluation of understanding of information on deposits' safety in the case of resolution. Customers with a higher level of knowledge are likely to evaluate their level of understanding of the information on resolution differently from others. Thus, the influence of the understanding of the resolution information may have different effects on withdrawal decisions. Technically, including the aforementioned interaction terms allows for the differences in the slope parameters on understanding and the value of deposits across the different levels of the DGS/resolution knowledge. Thus, failure to find their statistical significance suggests that the influence of the above-mentioned variables does not differ due to the different level of the DGS/resolution knowledge.

In some studies on the impact of literacy on consumer behaviour, attention is drawn to endogeneity. This means that consumer behaviour can be shaped by literacy and the way consumers behave can influence their level of literacy, e.g., Lusardi and Mitchell (2014)—for retirement planning or Jappelli and Padula (2013)—for saving decisions. A good example of endogeneity is stock market participation (Van Rooij et al., 2011). The greater the financial literacy, the better the stock market participation. However, the more a given respondent participates in the stock market, the greater knowledge he (or she) gains. In our research, endogeneity is limited because the dependent variable represents *the decision not to withdraw* funds (or, for an ordered probit, how much money to withdraw), which in itself does not have an impact on the level of depositor's knowledge about resolution and DGS.

#### 7. Discussion of Results

We present estimates of binary probit equations for the whole sample and for groups of respondents who (1) experienced resolution and (2) did not (Table 4). In each model, the dependent variable equals 1 if the customer decided not to withdraw any amount of money (for customers of banks that experienced resolution) or declared that they would not withdraw any amount of money if the bank was in trouble (for the remaining customers). We treated the models estimated for all respondents as baseline; however, there is a certain risk associated with merging the groups of customers who knew what they did with those who just declared what they would do. Thus, we also used different specifications for the group of respondents who experienced resolution (Table 5). In the discussion, whenever the concept of the significance of a variable is used, a 5% level is assumed for brevity. In Appendix 4, we also provide the results of corresponding ordered probit models in which the dependent variable takes values of 1 (no withdrawal), 2 (partial withdrawal) and 3 (full withdrawal). These are treated as robustness checks of the obtained results.

The core models were estimated with the use of the complete sample of 1,000 customers. Results of Model 1.1 and 2.1 (Table 4) suggest that the probability of no withdrawal is reduced by age and trust in public institutions. The result for age (46 or more) may be associated with higher loyalty and higher 'stickiness' of these bank customers. Moreover, at this age, people usually have more experience in financial services. Similar results regarding age and customer loyalty were obtained by Chiguvi and Guruwo (2017). The level of trust in public institutions also turned out to have a significant impact on depositors' decisions regarding the bank run. A

greater level of trust in public institutions (including, in particular, the financial safety net institution) limits the scale of withdrawing funds. The role of trust in public institutions in consumer behaviour was also confirmed by Alamsyah et al. (2020) and Carbó-Valverde et al. (2013).

Table 4. Models for deposit non-withdrawal—binary probit regression

Regressors	All	Resolution	Non- resolution	All	Resolution	Non- resolution
(Model)	(1.1)	(1.2)	(1.3)	(2.1)	(2.2)	(2.3)
gender	0.0477	-0.196	0.181	0.0554	-0.164	0.174
	(0.51)	(-1.26)	(1.46)	(0.59)	(-1.04)	(1.39)
age46+	0.247**	0.464**	0.0132	0.245**	0.440**	0.0115
	(2.67)	(2.90)	(0.11)	(2.64)	(2.74)	(0.09)
edu_primary	(re	ference categ	ory)	(re	ference categ	ory)
edu profes	0.0821	-0.705	0.390	0.0593	-0.772	0.402
<del></del>	(0.26)	(-1.25)	(0.86)	(0.19)	(-1.39)	(0.88)
edu secondary	-0.182	-0.777	-0.0134	-0.201	-0.843	-0.0145
_ •	(-0.61)	(-1.44)	(-0.03)	(-0.67)	(-1.58)	(-0.03)
edu high econ	-0.265	-0.960	-0.0929	-0.280	-1.042	-0.116
	(-0.81)	(-1.66)	(-0.20)	(-0.86)	(-1.82)	(-0.24)
edu_high	-0.154	-0.885	0.144	-0.167	-0.945	0.144
	(-0.50)	(-1.61)	(0.32)	(-0.55)	(-1.73)	(0.33)
deposit5000+	-0.0210	0.0416	-0.0292	-0.0383	0.0883	-0.133
	(-0.22)	(0.26)	(-0.23)	(-0.26)	(0.31)	(-0.75)
banks number	-0.0844	-0.0526	0.0873	-0.0851	-0.0372	0.0874
	(-1.80)	(-0.68)	(1.20)	(-1.81)	(-0.48)	(1.19)
trust	$0.300^{*}$	0.136	0.510*	0.304*	0.160	0.520*
	(1.98)	(0.52)	(2.39)	(2.01)	(0.61)	(2.42)
knowledge DGS	0.302	1.045***	-0.273	0.140	0.515	-0.319
	(1.65)	(3.39)	(-1.07)	(0.52)	(1.18)	(-0.83)
knowledge resolution	-0.0832	-0.318	-0.297	0.0301	0.0956	-0.500
	(-0.51)	(-1.20)	(-1.24)	(0.13)	(0.27)	(-1.42)
deposit5000+ # knowledge DGS				0.291	1.033	0.0977
				(0.81)	(1.72)	(0.19)
deposit5000+ # knowledge resolution				-0.219	-0.924	0.380
				(-0.69)	(-1.78)	(0.81)
constant	-0.789*	0.226	-1.811***	-0.767*	0.226	-1.771***
	(-2.26)	(0.36)	(-3.45)	(-2.18)	(0.36)	(-3.35)
N	1000	301	699	1000	301	699

Note: t statistics in parentheses; \* p < 0.05, \*\* p < 0.01, \*\*\* p < 0.001

The role of age was confirmed in the case of respondents who experienced resolution procedures (models 1.2 and 2.2), while the role of trust was confirmed for the respondents with no resolution experience (models 1.3 and 2.3). Other variables were not found to be statistically significant for the decision on deposit non-withdrawal. Therefore, we assert that overall in the society, depositors' experience related to age and trust in public institutions helps to curtail withdrawal of deposits. While trust is significant for customers with no resolution experience, it is substituted by knowledge of DGS and understanding for those who have experienced resolution. We speculate that this might be a sign that the experience of resolution eroded trust and under this specific stress-test scenario, awareness of the features of this process and its consequences play a key role in the decision-making process.

In models 2.1–2.3, we introduced the interactions between deposits of 5000+ PLN and the knowledge of DGS or resolution. All these results are not statistically significant, so no differences are spotted between depositors saving below or above 5000+ PLN for the role of knowledge factors.

It should be noted that for customers of the banks that have undergone the process of resolution, the results are based on their true behaviour as described in the questionnaire. The remaining cases were solely based on customers' suppositions and beliefs regarding what they would do. Merging these two groups might be misleading, given that the true behaviour is not the same as the supposed behaviour. Furthermore, combining all the customers together risks having endogeneity of the regressors if the distribution of the variables included is different across these two groups. To account for these, the sample was split into 301 clients of banks that had undergone resolution and 699 remaining bank clients. As expected, the results varied across these two groups and did not fully comply with the generalised results of the joint sample. To explore the decision-making factors of the customers of banks that underwent resolution, we used specifications with the variable, 'understanding' (models 3.1–3.3). From this variable, we assessed the importance of information clarity provided by the bank or the Bank Guarantee Fund about the safety of depositor's funds after the resolution decision. In all models, it was confirmed that 'age' decreases the probability of money withdrawal. The results also suggest that understanding' reduces the risk of money withdrawal and in certain specifications, the knowledge of deposit guarantee schemes plays the same role. The importance of clarity of communication provided by public institutions to market participants in the banking panic context is confirmed by Nier (2009) and Albu and Wehmeier (2014).

Table 5. Models for deposit non-withdrawal—respondents with resolution experience

c 5. Models for deposit non-withdrawa	Understanding			
Regressors	(3.1)	(3.2)	(3.3)	
gender	-0.187	-0.157	-0.192	
gender	(-1.19)	(-0.98)	(-1.21)	
age46+	0.477**	0.451**	0.474**	
380.10	(2.94)	(2.78)	(2.92)	
edu_primary	(200.)	(reference category)		
edu profes	-0.626	-0.690	-0.617	
_	(-1.09)	(-1.21)	(-1.07)	
edu secondary	-0.748	-0.812	-0.739	
	(-1.35)	(-1.48)	(-1.33)	
edu_high_econ	-0.963	-1.037	-0.959	
	(-1.63)	(-1.76)	(-1.61)	
edu_high	-0.891	-0.942	-0.885	
	(-1.58)	(-1.69)	(-1.57)	
deposit5000+	0.0252	0.0331	0.0207	
	(0.15)	(0.11)	(0.13)	
banks number	-0.0515	-0.0384	-0.0493	
	(-0.66)	(-0.49)	(-0.63)	
understanding	0.241***	0.229**	0.264*	
-	(3.43)	(3.24)	(1.99)	
trust	-0.00974	0.0202	-0.00967	
	(-0.04)	(0.08)	(-0.04)	
knowledge DGS	1.029***	0.551	0.970	
C	(3.31)	(1.25)	(1.21)	
knowledge resolution	-0.370	-0.0385	-0.194	
•	(-1.38)	(-0.11)	(-0.28)	
deposit5000+# knowledge DGS		0.937		
		(1.55)		
deposit5000+# knowledge resolution		-0.750		
		(-1.42)		
understanding # knowledge DGS			0.0178	
			(0.06)	
understanding # knowledge resolution			-0.0679	
			(-0.29)	
constant	-0.237	-0.194	-0.298	
	(-0.36)	(-0.30)	(-0.41)	
N	301	301	301	

Note: *t* statistics in parentheses; \* p < 0.05, \*\* p < 0.01, \*\*\* p < 0.001

While model 3.2 illustrates the interactions of deposits of 5000+ PLN and the knowledge of DGS and resolution, model 3.3 presents interactions of understanding and knowledge of DGS and resolution. These interactions showed no statistical significance. This means that there are no differences in the role of knowledge factors between depositors storing below or above 5000 PLN and that the knowledge factors did not influence understanding.

Our results based on probit equations are largely confirmed by robustness checks. The role of variables such as age, trust, understanding and knowledge on deposit guarantee schemes is the same in various specifications. We assert that using three options in the definition of the dependent variable (i.e., [1] withdrawal, [2] part withdrawal, [3] no withdrawal), changed the role of certain factors, since their impact was somehow blurred. Interestingly, in certain specifications, the proximity of branches of other banks increased the risk of deposit withdrawal. Sometimes bank customers are inclined to withdraw deposits when it is easy to place money in another bank. Since banking is becoming more digital (also in a cooperative bank sector), the role of this factor may be wiped away, as it was in baseline models and models for the group that underwent resolution procedures.

#### 8. Conclusions and Policy Implications

Based on CATI, this study evaluates the role of depositor-specific features in depositors' behaviour in bank resolution processes. The interviews were conducted among 1,000 Poles, including customers of banks that had undergone resolution in recent years and basic figures of resolved banks. An important depositor-specific feature is age, as life experiences, including experience in financial services, are gained with age (learning by doing).

We propose two research hypotheses (H1 and H2), for which we find support in our results. For H1, we conclude that the understanding of information given to the customers plays a significant role in their decision on deposit non-withdrawal. Furthermore, the understanding of information is not based upon the knowledge of DGS and/or resolution as the interaction of these terms did not show statistical significance. Therefore, information should be given in an understandable way for various groups of depositors while accounting for their cohort. Hence, various channels of communication (TV, radio, information in press, websites, social media, etc.) and adequately framed messages are required to reach customers of all ages to meet this goal of understanding.

For H2, our results render partial support, hence, the role of trust in the public institutions (including financial safety net institutions) and the knowledge of DGS has been confirmed. The knowledge of resolution is probably too scarce to influence customers' behaviour. What is important, for customers with no resolution experience, is trust in public institutions, which reduced the probability of deposit withdrawal, while for customers who have experienced resolution, the knowledge of DGS played an important role. Therefore, we argue that it is necessary to consider these two aspects together, since they substitute each other depending on actual experience.

These results have policy implications. First, it is necessary to assure bank customers (or households) of lifelong learning and understanding of their rights and legal protection, including financial services, to make them feel confident about their personal finances. As the rules are changing rather frequently, adequate information campaigns should be offered by public and private sector entities periodically, with the use of various communication channels to reach targeted groups.

Second, information campaigns about the role that public institutions play, including financial safety net players, should help build customers' trust. Historically, in many countries, central banks are often the most trusted, but it is necessary to build or strengthen trust in other public institutions. As former FDIC chairman William Seidman observed, 'Our whole financial system runs on confidence and not much else when you get down to it. What we have learned is that when the confidence erodes, it erodes very quickly'. Therefore, we maintain that it is important to build or strengthen trust on a continuous basis, especially during times of crisis.

Third, the information provided to customers should be clear and understandable. As our results show, declared (emotional) trust is being replaced by objective, case-specific trust based on information about the resolution process and its consequences. As already mentioned, a wide variety of media and messages is needed to reach various cohorts of customers. As financial services become increasingly digitalised and customers access many financial services on a cross-border basis, it is necessary to clearly show which of the public institutions or financial safety net players protect customers.

Our study is considered a starting point for further research on depositors' behaviour. For example, international surveys may help to diagnose cross-country differences among depositors. Studies on communication approaches may also help to find more effective ways to reach various cohorts of depositors.

#### References

Alamsyah, H., Ariefianto, M. D., Saheruddin, H., Wardono, S., & Trinugroho, I. (2020). Depositors' trust: Some empirical evidence from Indonesia. *Research in International Business and Finance*, *54*, 101–251.

Albu, O. B., & Wehmeier, S. (2014). Organizational transparency and sense-making: The case of Northern Rock. *Journal of Public Relations Research*, 26(2), 117–133.

Amamou, R., Baumann, A., Chalamandaris, D., Parisi, L., & Torstensson, P. (2020). Liquidity in resolution: estimating possible liquidity gaps for specific banks in resolution and in a systemic crisis (No. 250). *ECB Occasional Paper*. No. 250

Benov, A., & Semenova, M. (2021). Bank runs and media freedom: What you don't know won't hurt you? *Higher School of Economics Research Paper* No. WP BRP, 81.

Bijlsma, M., & Van Der Wiel, K. (2015). Consumer perception of deposit insurance: Little awareness, limited effectiveness?. *Applied Economics*, 47(32), 3439–3461.

Boccuzzi, G., & De Lisa, R. (2017). Does bail-in definitely rule out bailout?. *Journal of Financial Management, Markets and Institutions*, (1), 93–110.

Calomiris, C. W., & Mason, J. R. (2003). Fundamentals, panics, and bank distress during the depression. *American Economic Review*, 93(5), 1615–1647.

Campioni, E., Larocca, V., Mirra, L., & Panaccione, L. (2017). Financial literacy and bank runs: an experimental analysis.

Carbó-Valverde, S., Maqui Lopez, E., & Rodríguez-Fernández, F. (2013, August 14). *Trust in banks: Evidence from the Spanish financial crisis.* (Conference presentation) In the 26th Australasian Finance and Banking Conference. <a href="https://papers.ssrn.com/sol3/papers.cfm?abstract\_id=2310273">https://papers.ssrn.com/sol3/papers.cfm?abstract\_id=2310273</a>

Chakravarty, S., Fonseca, M. A., & Kaplan, T. R. (2014). An experiment on the causes of bank run contagions. *European Economic Review*, 72, 39–51.

Chiguvi, D., & Guruwo, P. T. (2017). Impact of customer satisfaction on customer loyalty in the banking sector. *International Journal of Scientific Engineering and Research*, 5(2), 55–63.

Cwynar, A., Cwynar, W., & Wais, K. (2019). Debt literacy and debt literacy self-assessment: The case of Poland. *Journal of Consumer Affairs*, 53(1), 24–57

Diamond, D. W., & Dybvig, P. H. (1983). Bank runs, deposit insurance, and liquidity. *Journal of Political Economy*, 91(3), 401–419.

Engineer, M. (1989). Bank runs and the suspension of deposit convertibility. *Journal of monetary Economics*, 24(3), 443–454.

Gill, A. S., Flaschner, A. B., & Shachar, M. (2006). Factors that affect the trust of business clients in their banks. *International Journal of Bank Marketing*.

Hasan, I., Jackowicz, K., Kowalewski, O., & Kozłowski, Ł. (2013). Market discipline during crisis: Evidence from bank depositors in transition countries. *Journal of Banking & Finance*, 37(12), 5436–5451.

Jappelli, T., & Padula, M. (2013). Investment in financial literacy and saving decisions. *Journal of Banking & Finance*, 37(8), 2779–2792.

Jin, J., Kanagaretnam, K., Liu Y., & Cheng, M. (2021). Does citizens' financial literacy relate to bank financial reporting transparency?, transparency? *European Accounting Review*, 30(:5), 887–912, DOI: 10.1080/09638180.2021.1965897

Keister, T. (2016). Bailouts and financial fragility. *The Review of Economic Studies*, 83(2), 704–736.

Kim, D. (2016). Depositor runs and financial literacy. A Working Paper.

Kurowski, Ł., & Górski, P. (2021). Znajomość zasad gwarantowania depozytów a skłonność do runu na banki. *Ekonomia*, 27(1), 75–93

Lusardi, A., & Mitchell, O. S. (2011). Financial literacy around the world: an overview. *Journal of Pension Economics and Finance*, vol. 10, 497–508.

Lusardi, A., & Mitchell, O. S. (2014). The economic importance of financial literacy: Theory and evidence. *Journal of Economic Literature*, *52*(1), 5–44.

Madies, P. (2006). An experimental exploration of self-fulfilling banking panics: Their occurrence, persistence, and prevention. *The Journal of Business*, 79(4), 1831–1866.

Nier, E. W. (2009). Financial stability frameworks and the role of central banks: lessons from the crisis. *IMF Working Papers*, 2009(070).

Philippon, T., & Salord, A. (2017). Bail-ins and bank resolution in Europe. *Geneva Reports on the World Economy Special Report*, 4.

Pyle, W., Schoors, K., Semenova, M., & Yudaeva, K. (2012). Bank depositor behavior in Russia in the aftermath of financial crisis. *Eurasian Geography and Economics*, 53(2), 267–284.

Schotter, A., & Yorulmazer, T. (2009). On the dynamics and severity of bank runs: An experimental study. *Journal of Financial Intermediation*, 18(2), 217–241.

Shakina, E., & Angerer, M. (2018). Coordination and communication during bank runs. *Journal of Behavioral and Experimental Finance*, 20, 115–130.

Van Rooij, M., Lusardi, A., & Alessie, R. (2011). Financial literacy and stock market participation. *Journal Of Financial Economics*, 101(2), 449–472.

Walther, A., & White, L. (2020). Rules versus discretion in bank resolution. *The Review of Financial Studies*, 33(12), 5594–5629.

Wang, C. (2013). Bailouts and bank runs: Theory and evidence from TARP. *European Economic Review*, 64, 169–180.

Wisniewski, T. P., & Lambe, B. (2013). The role of media in the credit crunch: The case of the banking sector. *Journal of Economic Behavior & Organization*, 85, 163–175.

 $\label{lem:appendix 1. Interview form-all respondents.}$ 

No.	Question	Possible answers
1 1	Gandar	Male
1.1.	Gender	Female
		18-25
		26-35
1.2	guarantee system?  1.7. Before participating this interview have you ever heard of bank resolution?  KN  Which entity in Poland is responsible for the bank resolution process?	36-45
1.2.	Age	46-55
		56-65
		More than 65
		Elementary
		Professional
1.3.	Degree	Secondary
		Higher non-economic
		Higher economic
		10 000 PLN
		10 000 EUR
1.4.	What is the level of deposit guarantee in Poland?	100 000 PLN
		100 000 EUR
		I do not know
		7 days
	If your bank will go bankrupt and all your savings are covered by the	14 days
1.5.	guarantee system, when will the guaranteed funds be reimbursed from	30 days
	the day of bank's closure?	60 days
		I do not know
		Cooperative bank
	Let's assume that in each of the institutions such as: a cooperative bank	Credit union
	*	shadow bank institution
1.6.		Funds in any of these institutions will
	the day of bank's closure?  Let's assume that in each of the institutions such as: a cooperative bank, a credit union and a shadow bank institution you have savings equal 5,000 PLN. In which institution your funds will not be covered by the	not be guaranteed
	guarantee by stein.	I do not know
	Refere participating this interview have you ever heard of hank	Yes
1.7.		No
	resolution:	KNF (Polish Financial Supervisory
		Authority)
1.8.	Which entity in Poland is responsible for the bank resolution process?	BGF (Bank Guarantee Fund)
		NBP (National Bank of Poland)
		Government
		I do not know
	Is this sentence truth: "In the case of resolution depositors are protected	Truth
1.9.	at least to the same extent as in the case of bank bankruptcy."?	False
		I do not know
1.10.	On a scale of 0 (no confidence) to 7 (high level of confidence), assess the current level of your confidence to the public institutions (including BFG, NBP, KNF)	Number from 0 to 7
	′ ′	No bank branch is operating
		There is one bank branch
1.11.	How many bank branches operate close to your place of residence?	There are from 2 to 5 bank branches
		There are more than 5 bank branches
		There are more than 3 bank branches

# 

	Question	Possible answers
		Yes, I withdrew all funds
		Yes, I withdrew more than 1/2 of my
2.1.	Did you withdraw your funds held in the bank after the decision of its	funds
2.1.	resolution?	Yes, I withdrew less than 1/2 of my funds
		No
		Lower than 5 000 PLN
2.2.	How much money did you have in the bank before the decision about	From 5 000 PLN to 50 000 PLN
2.2.	resolution?	From 50 000 PLN to 450 000 PLN
		Higher than 450 000 PLN
		I have not received any information
		The information was incomprehensible
	How do you assess the clarity of the information provided by the bank or	to me
2.3.	the Bank Guarantee Fund about the safety of your funds after the	The information was quite
	resolution decision?	understandable to me
		The information I received was fully
		understandable to me

## Appendix 3. Interview form – respondents who were not clients of banks under resolution

	Question	Possible answers	
3.1.		withdraw all funds	
	If you hear information that your bank would undergo resolution	withdraw more than 1/2 of my funds	
	process, you prefer to:	withdraw less than 1/2 of my funds	
		withdraw nothing	
		Lower than 5 000 PLN	
2.2	11	From 5 000 PLN to 50 000 PLN	
3.2.	How much money do you have in your bank?	From 50 000 PLN to 450 000 PLN	
		Higher than 450 000 PLN	

Appendix 4.1: Robustness check - ordered probit regression

	(4.1)	(4.2)	(4.3)	(4.4)	(4.5)	(4.6)
Regressors	All	Resolution	Non- resolution	All	Resolution	Non- resolution
gender	0.0705	-0.130	0.142	0.0680	-0.130	0.133
	(0.85)	(-0.92)	(1.34)	(0.82)	(-0.91)	(1.25)
age46+	0.135	$0.334^{*}$	-0.0650	0.136	$0.325^{*}$	-0.0628
	(1.61)	(2.25)	(-0.61)	(1.62)	(2.18)	(-0.59)
edu_primary	(1	reference catego	ory)	(1	reference categ	gory)
edu profes	0.102	-0.553	0.263	0.109	-0.589	0.290
	(0.34)	(-1.01)	(0.67)	(0.37)	(-1.09)	(0.74)
edu_secondary	-0.0854	-0.586	-0.00745	-0.0788	-0.620	0.00972
	(-0.30)	(-1.11)	(-0.02)	(-0.28)	(-1.19)	(0.03)
edu_high_econ	-0.126	-0.705	-0.0395	-0.120	-0.749	-0.0415
	(-0.41)	(-1.27)	(-0.10)	(-0.40)	(-1.36)	(-0.10)
edu_high	-0.0306	-0.639	0.161	-0.0258	-0.679	0.173
	(-0.11)	(-1.20)	(0.43)	(-0.09)	(-1.29)	(0.46)
deposit5000+	0.0779	0.190	0.0314	0.0770	0.392	-0.0979
	(0.92)	(1.29)	(0.29)	(0.59)	(1.49)	(-0.63)
banks number	-0.121**	-0.0869	0.00522	-0.121**	-0.0783	0.00498
	(-2.92)	(-1.22)	(0.09)	(-2.91)	(-1.09)	(0.09)
trust	$0.354^{**}$	0.190	$0.497^{**}$	0.352**	0.183	$0.507^{**}$
	(2.60)	(0.78)	(2.83)	(2.59)	(0.75)	(2.87)
knowledge DGS	0.0852	$0.675^{*}$	-0.305	0.141	0.581	-0.295
C	(0.53)	(2.44)	(-1.43)	(0.59)	(1.46)	(-0.90)
knowledge resolution	0.227	-0.0307	0.0844	0.179	0.261	-0.201
_	(1.59)	(-0.13)	(0.43)	(0.87)	(0.80)	(-0.69)
deposit5000+ # knowledge DGS				-0.0946	0.157	0.0141
Č				(-0.30)	(0.29)	(0.03)
deposit5000+ # knowledge resolution				0.0863	-0.594	0.520
-				(0.31)	(-1.29)	(1.35)
cut1	0.495	-0.442	1.187**	0.500	-0.378	1.150**
	(1.53)	(-0.73)	(2.78)	(1.53)	(-0.63)	(2.67)
cut2	0.863**	-0.0316	1.573***	0.868**	0.0339	1.537***
	(2.67)	(-0.05)	(3.67)	(2.66)	(0.06)	(3.56)
N	1000	301	699	1000	301	699

Note: t statistics in parentheses; \* p < 0.05, \*\* p < 0.01, \*\*\* p < 0.001

Appendix 4.2: Robustness check – respondents with resolution experience - ordered probit regression

Regressors	(5.2)	(5.1)	(5.3)
		Understanding	
gender	-0.132	-0.134	-0.146
	(-0.93)	(-0.93)	(-1.03)
age46+	$0.346^{*}$	$0.339^{*}$	$0.338^{*}$
	(2.31)	(2.26)	(2.25)
edu_primary		(reference category)	
edu profes	-0.484	Understanding  132	-0.451
_	(-0.88)	(-0.94)	(-0.81)
edu_secondary	-0.552	-0.582	-0.511
	(-1.04)	(-1.10)	(-0.95)
edu_high_econ	-0.663	-0.702	-0.637
	(-1.18)	(-1.25)	(-1.12)
edu_high	-0.624	-0.658	-0.594
	(-1.16)	(-1.23)	(-1.09)
deposit5000+	0.174	0.351	0.155
	(1.18)	(1.33)	(1.04)
banks number	-0.0852	-0.0786	-0.0797
	(-1.19)	(-1.09)	(-1.10)
understanding	0.180**	0.174**	0.317**
5	(2.84)	(2.74)	(2.64)
trust	0.0912	0.0871	0.0957
	(0.37)	(0.35)	(0.38)
knowledge DGS	0.662*	0.611	0.725
5	(2.38)	(1.54)	(1.05)
knowledge resolution	-0.0535	0.180	0.625
	(-0.23)	(0.55)	(1.05)
deposit5000+ # knowledge DGS		0.0825	
		(0.15)	
deposit5000+ # knowledge resolution		-0.476	
		(-1.03)	
understanding # knowledge DGS			-0.0484
- <del>-</del>			(-0.19)
understanding # knowledge resolution			-0.281
			(-1.31)
cut1	-0.0791	-0.0370	0.264
	(-0.13)	(-0.06)	(0.39)
cut2	0.339	0.382	0.684
	(0.54)	(0.61)	(1.01)
N	301	301	301

Note: t statistics in parentheses; \* p < 0.05, \*\* p < 0.01, \*\*\* p < 0.001